

## be unique

The first impression your guests receive of you and your yacht is your tender. It should be an extension of your style and compliment the yachting experience. Entering a harbour will be amazing if your tender is unique.

The FJORD 36 MY tender lives up to every expectation. Launched from the deck or picked up from

its berth, you have a fast, comfortable and safe ride, hand

crafted to top quality. Taking longer trips spontaneously

is just as easy as taking all guests ashore in one tour.

The FJORD 36 MY tender is the logical evolution of the successful FJORD 36 open.

























comfortable handling

Comfortable handling and adequate power reserves

guarantee many unforgettable hours on board of the

FJORD 36 MY tender – for owners, guests

and crew. Wether you want to cruise off into the sunset

or for a fast shuttle service to that idyllic restaurant.

Once you're at your destination, the driving pleasure,

is still not over: the joystick will help to berth the

FJORD smoothly, exactly where you want.


/ easy handling and precise docking in the port and on the big yacht with joystick control

/ functional – tremendously dry with great storage, whether space for diving equipment or for wake boarding

/ VIP transfers splash free & low noise guaranteed

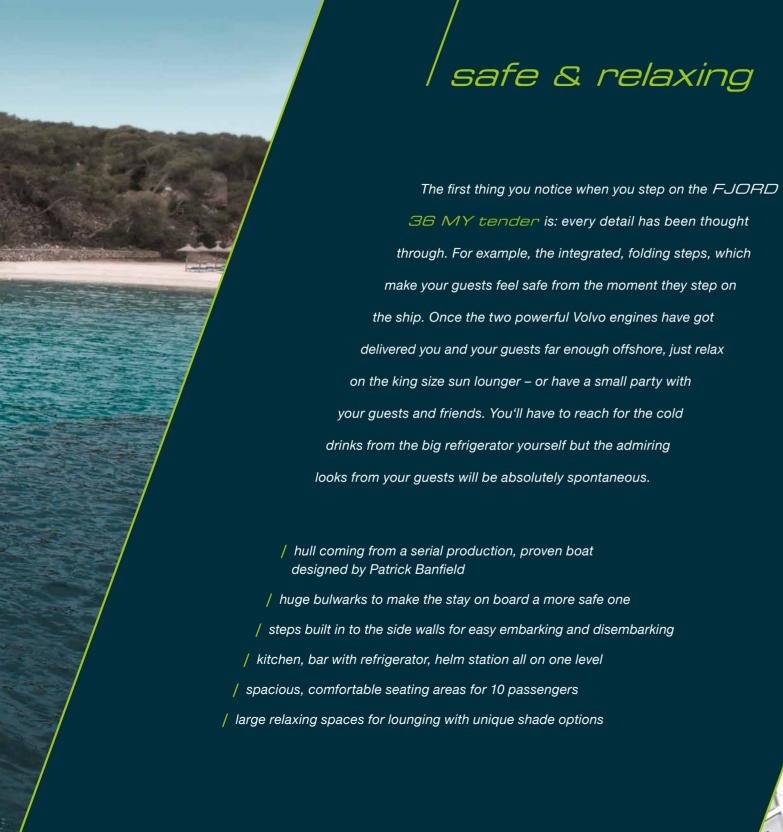
/ crew friendly: low maintenance, flush decks along with superior materials such as sunbrella fabrics and quality build components





















for the well-being of all on board: the bathroom with electric toilet



### welcome home

The reception on deck is continued below on the FJORD 36 MY tender: with clear design and quiet understatement. You find everything optimally prepared for an extended weekend trip or a short shuttle to the nearest port. It goes without saying that taste is also a top priority: choose your wood, materials and a wide range of other details.



# our options at your choice


To make the unique feeling on your FJORD

36 MY tender complete, simply choose


from a wide range of options. From the bimini for the bow and stern through to the sound system and the bathing platform extension.







### colours & materials





## be unique

#### technical details

LOA 10.80 m Beam 3.65 m

Diesel Capacity approx. 600 l

Water approx. 160 I

Displacement approx. 6.0 t

CE Category B

Speed approx. 30 – up to 42 knots
Engine 2 x 260 HP Volvo D4 DPH Drive

+ Joystick

Design Allseas Design
Interior Design Unlimited

Modifications and errors reserved. Valid 2013.

